

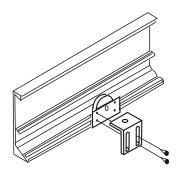




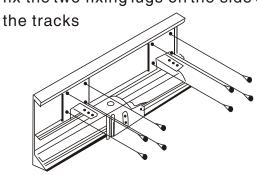
## Installation of fail safe electric bolt for auto-door

## Installation instruction

Fix the L bracket under the track

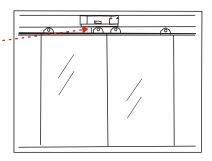


According to the length of faceplate, fix the two fixing lugs on the side of



- 3 Fix the electric on the fixing lugs.

Diagram drawing



## Optional bracket

